Removing Barriers and Facilitating Access: Improving Health Care Access for People with Disabilities



National Center for Health in Public Housing

12/05/2023

1

# National Center for Health in Public Housing (NCHPH)

- The National Center for Health in Public Housing (NCHPH) is supported by the Health Resources and Services Administration (HRSA) of the U.S. Department of Health and Human Services (HHS) under grant number U30CS09734, a National Training and Technical Assistance Partner (NTTAP) for \$2,006,400 and is 100% financed by this grant. This information or content and conclusions are those of the author and should not be construed as the official position or policy of, nor should any endorsements be inferred by HRSA, HHS or the U.S. Government.
- The mission of the National Center for Health in Public Housing (NCHPH) is to strengthen the capacity of federally funded Public Housing Primary Care (PHPC) health centers and other health center grantees by providing training and a range of technical assistance.





# Housekeeping

- All participants muted upon entry
- Engage in chat
- Raise hand if you would like to unmute



- Meeting is being recorded
- Slides and recording link will be sent via email



#### **Speakers**



Fide Pineda Sandoval, CHES Manager of Training & Technical Assistance





Jose Leon, MD Chief Medical Officer





Maranda Figueroa Chief Development Officer





Michelle Garcia Latinx Community Organizer



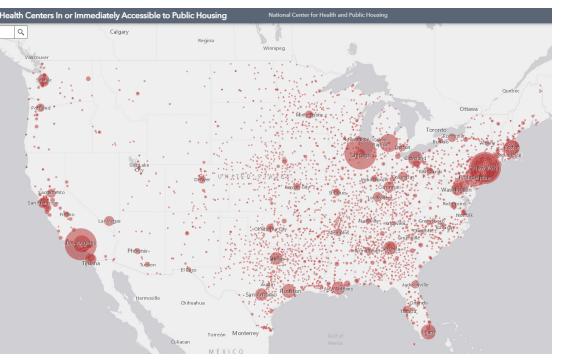


Ms. Wilson Kimball President and CEO Municipal Housing Authority for the City of Yonkers

### **Health Centers Close to Public Housing**

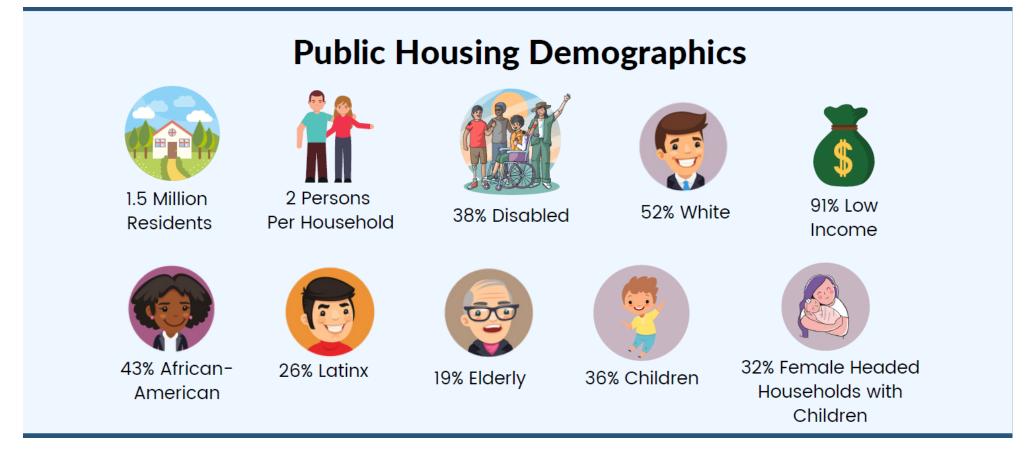
- 1,370 Federally Qualified Health Centers (FQHC) = 30.5 million patients
- 483 FQHCs In or Immediately Accessible to Public Housing = 6.1 million patients
- 107 Public Housing Primary Care (PHPC) = 935,823 patients

Source: 2022 Health Center Data



Source: Health Centers in or Immediately Accessible to Public Housing Map





Source: HUD 2023



#### Self-reported disability details by housing type: HRSA Health Center patient survey (2022)

n (weighted) = 27,224,243	All other Housing (%)	95% CI	All HUD- assisted* (%)	95% CI	р	Public Housing (%)	95% CI	p
				5.9-			4.5-	
Deaf or serious difficulty hearing	7	5.3-9.3	10.1	16.8	0.3646	9.6	21.2	0.7321
		5.9-		8.9-			6.8-	
Blind or serious difficulty seeing	8	10.2	13.4	20.5	0.0458	12.8	23.0	0.1807
				15.6-			12.8-	
Difficulty with self-care such as washing or dressing	10.9	8.8-13.5	22.8	32.0	0.0005	22.4	36.2	0.0254
Difficulty with eating	6.3	4.9-8.1	10	5.4-18.0	0.1973	17.5	9.0-31.2	0.0014
Difficulty getting out of bed or chairs	13.4	10.7- 16.6	23.1	17.1- 30.5	0.0037	27.5	17.0- 41.2	0.011
		17.1-		18.4-			12.6-	
Has fallen in the past 12 months	20.1	24.6	25.9	35.2	0.4245	21	33.0	0.9536
Fallen more than 4 times in past 12 months	3.7	2.4-5.8	6.1	2.4-14.4	0.3305	4.7	1.4-14.7	0.7688
		35.3-		42.1-			35.7-	
Patient experienced any injury as the result of reported falls	41.9	48.7	58.9	73.8	0.0585	58.2	77.7	0.2588



#### Self-reported disability details by housing type: HRSA Health Center patient survey (2022)

n (weighted) = 27,224,243	All other Housing (%)	95% CI	All HUD- assisted* (%)	95% CI	p	Public Housing (%)	95% CI	p
Deaf or serious difficulty hearing	7	5.3-9.3	10.1	5.9-16.8	0.3646	9.6	4.5-21.2	0.7321
Blind or serious difficulty seeing	8	5.9-10.2	13.4	8.9-20.5	0.0458	12.8	6.8-23.0	0.1807
		8.8-		15.6-			12.8-	
Difficulty with self-care such as washing or dressing	10.9	13.5	22.8	32.0	0.0005	22.4	36.2	0.0254
				5.4-			9.0-	
Difficulty with eating	6.3	4.9-8.1	10	18.0	0.1973	17.5	31.2	0.0014
		10.7-		17.1-			17.0-	
Difficulty getting out of bed or chairs	13.4	16.6	23.1	30.5	0.0037	27.5	41.2	0.011
		17.1-		18.4-			12.6-	
Has fallen in the past 12 months	20.1	24.6	25.9	35.2	0.4245	21	33.0	0.9536
Fallen more than 4 times in past 12 months	3.7	2.4-5.8	6.1	2.4-14.4	0.3305	4.7	1.4-14.7	0.7688
		35.3-		42.1-			35.7-	
Patient experienced any injury as the result of reported falls	41.9	48.7	58.9	73.8	0.0585	58.2	77.7	0.2588



#### Self-reported disability details by housing type: HRSA Health Center patient survey (2022)

n (weighted) = 27,224,243	All other Housing (%)	95% CI	All HUD- assisted* (%)	95% CI	p	Public Housing (%)	95% CI	p
Deaf or serious difficulty hearing	7	5.3-9.3	10.1	5.9-16.8	0.3646	9.6	4.5-21.2	0.7321
Blind or serious difficulty seeing	8	5.9-10.2	13.4	8.9-20.5	0.0458	12.8	6.8-23.0	0.1807
Difficulty with self-care such as washing or dressing	10.9	8.8-13.5	22.8	15.6- 32.0	0.0005	22.4	12.8- 36.2	0.0254
Difficulty with eating	6.3	4.9-8.1	10	5.4-18.0	0.1973	17.5	9.0-31.2	0.0014
Difficulty getting out of bed or chairs	13.4	10.7- 16.6	23.1	17.1- 30.5	0.0037	27.5	17.0- 41.2	0.011
Has fallen in the past 12 months	20.1	17.1- 24.6	25.9	18.4- 35.2	0.4245	21	12.6- 33.0	0.9536
Fallen more than 4 times in past 12 months	3.7	2.4-5.8	6.1	2.4-14.4	0.3305	4.7	1.4-14.7	0.7688
Patient experienced any injury as the result of reported falls	41.9	35.3- 48.7	58.9	42.1- 73.8	0.0585	58.2	35.7- 77.7	0.2588





4 New Leaf

Maranda Figueroa Chief Development Officer



#### MISSION

A New Leaf's mission is to provide job training, life skills, and residential services to elevate confident independence and self-sufficiency for people with developmental disabilities and autism.



#### OUR WHY

•People with developmental disabilities have an unemployment rate of 85%

•People with autism have an unemployment rate as high as 90%

#### OUR WHY

- 40,000 people in the Tulsa metro with I/DD
- 74% of people with I/DD will live with family their entire lives
- People with I/DD are 7 times more likely to be abused
- Unemployment leads to reliance on social services and poverty
- 50% of ANL clients have no family





#### HISTORY

- Founded in 1979 by the Burnstein Family in Tulsa, Oklahoma
- Horticultural therapy improves focus, handeye coordination, cognitive abilities, language skills
- Began as one greenhouse, two clients, one job coach
- 2013 Acquired another agency to begin providing residential services
- 2022 Opened The Village a neighborhood designed for people with I/DD
- Today ANL has 5 innovative programs and a neighborhood designed for people with I/DD
- Serve over 525 clients and employ over 280 staff

#### A NEW LEAF SERVICES

- Vocational Training
- Autism Works
- Transition Academy
- Positive Behavior Support
- Residential Services
  - The Village



#### POSITIVE BEHAVIOR SUPPORT

- 80% of ANL clients have a dual diagnosis of mental health condition with I/DD
  - Causes barriers to employment, residential placement and relationships
- Minimal resources for people who present with an IQ below 70
- Practically no expertise/best practices with a dual diagnosis
- Established our own Positive Behavior Support program in 2017
  - Train staff
  - Small caseload of most challenging cases
  - Half of clients receive scholarship
  - Through HCBS, 1 hour or behavior support = 20 hours of vocational training
  - Only non-profit in the state that has a family training contract
- Pilot Partnership with Family & Children Services
  - Can bill through insurance




#### **RESIDENTIAL SERVICES**

- Assists 103 Oklahomans with I/DD to live with maximum independence
- Funded primarily through HCBS (70/30)
- Serves individuals in their family home, in the community and within The Village
- Resources to maximize dignity and client choice
- Meets individuals where they are
  - Service ranges from a few hours a day to total care
- Transportation, medication administration, community integration, health appointments, meal planning and prep
  - Fleet of 24 vehicles



#### **RESIDENTIAL SERVICES**

- Healthcare coordination (set appointments, but do not choose doctors)
- Nutritionist meets with staff and clients so that healthy meals are prepared and/or dietary needs are understood
- Encourage meaningful movement through client choice
- Encourage healthy friendships





### THE VILLAGE IS OPEN!

- 22 acre \$20M project completed in 2022 (Phase 1)
- Safe and affordable neighborhood for 62 individuals with I/DD
- 74% of individuals with I/DD live with family their whole lives
- Those without family live where they can afford, but is mostly not safe
- Most people with I/DD have under-developed social skills
- 5 housing styles
  - Group Home (dependent)
  - Single family home (4 roommates) (dependent)
  - Studio Apartments (semi-independent)
  - 1-bedroom apartment (independent)
  - SRO dormitory with Transition Academy





#### VILLAGE DESIGN

- Within Owasso city limits (Tulsa County)
- Close to 2 hospitals, several grocery stores, entertainment, YMCA and other community amenities
- Pedestrian friendly parking on perimeter only
- Large front porches to encourage community
- Each building has a tornado shelter
- Common space in apartment building for gatherings
- Café
- Walking trail, fishing pond, outdoor gathering spaces
  - 2 pergolas, 2 pavilion, fire pit, dog park, green spaces
  - Client initiated walking club
- Phase 2 will have a community center and rec courts



#### THE VILLAGE

- Below market rent
  - Leveraged LIHTC during construction
  - Average 30% of income for rent
    - 1200 sqft 1-bedroom apartment = \$560/month, all utilities included



# A New Leaf

Silver Dollar City

BLOON

- want.

independence

### **GROW. BLOOM. THRIVE.**

#### **Speakers**



Michelle Garcia Latinx Community Organizer





#### **Speakers**



**Ms. Wilson Kimball** President and CEO






# Q&A Session





## Complete our Post Evaluation Survey



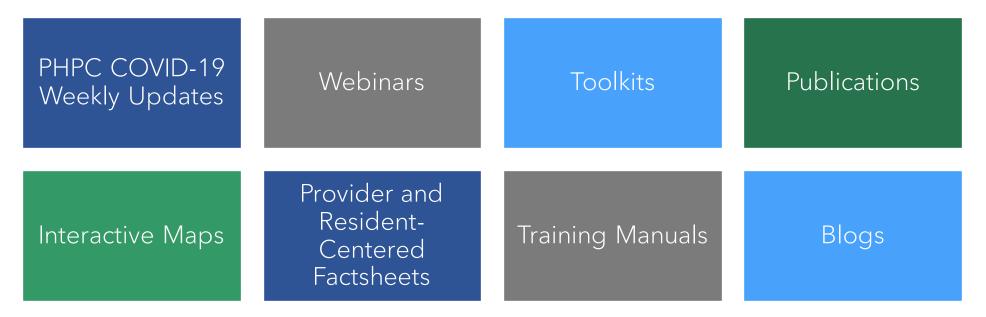


### Visit Us at NCHPH.org



#### About

He valued Generate respective in Arabic insuing (ADDen), a project of Narke Annexed Valuegianest, is a sponter in party a transmission grant presented for the U.S. Department of neuron Energy and transmission control Annexed and Projects (in Barray and Barray Annexed Strain Strains and Barray Annexed Strain Strains), and the Strain Strain and and Strain Strains and Barray Annexed Strain Strains and Barray Annexed Strains and Strains and Barray Annexed Strains and Annexed Strains and Barray Annexed Strains and Annexed Strains and Annexed Strains and Barray Annexed Strains and Annexed St





#### Contact Us

Robert Burns Program Director Bobburns@namgt.com Jose Leon, M.D. Manager of Clinical Quality jose.leon@namgt.com

Kevin Lombardi, M.D., M.P.H. Manager of Policy, Research, and Health Promotion Kevin@namgt.com

Chantel Moore, M.A.

Manager of Communications Cmoore@namgt.com Fide Pineda Sandoval, C.H.E.S. Training and Technical Assistance Manager Fide@namgt.com

Please contact our team for Training and Technical Support 703-812-8822



